RESISTOR CVD DIAMOND CHIP 1.5 WATTS WRAPPED



DATA SHEET PART SERIES: CR0402DX5W2

SHEET 1 OF 2 Dwg 1013115 EN 15-0513 Revision A

FEATURES

Small Size - Light Weight

Highest Thermal Performance Possible Excellent Peak Power Capability Rugged Passivated TaN Film

Moisture Resistant Pure Gold Input Pads

Wire Bondable or Solderable

High Power

APPLICATIONS


Broadcast

Higher Power Filters
High Power Amplifiers
Instrumentation

Isolators Military

Satellite Communications

Phased Array Radar



GENERAL DESCRIPTION

Diamond Rf Resistives ® offer extremely high power ratings and smallest size watt-per-watt of any resistor configuration on the planet. These resistors may be used in applications up to 30 GHz and are ideal for military and space applications because of their high power capability, broad frequency response and small, light-weight size. These resistors are processed using all thin film construction and have pure thin film gold terminals that are both wire bondable and solderable. They are ideal for peak power applications. High reliability tested versions per MIL-PRF-55342 are also available. Select from tape and reel or waffle packaging. These products are S-level approved. They also meet NASA out-gassing requirements for space applications.

ORDERING INFORMATION

Part Identifier:

CR0402DX5W2

— Resistance

SPECIFICATIONS

1.0 ELECTRICAL

Resistance: $50 \& 100 \ \Omega, \pm 5\%$ Frequency Range: $DC - 18 \ GHz$ Capacitance: $0.1 \ pF \ Typical$ Input Power CW: $1.5 \ Watts$

Peak Power: 15 Watts (1 μs pulse width/1% duty cycle)

2.0 ENVIRONMENTAL

Operating Temperature: $-55 \,^{\circ}\mathbb{C}$ To $+125 \,^{\circ}\mathbb{C}$ Storage Temperature: $-55 \,^{\circ}\mathbb{C}$ To $+150 \,^{\circ}\mathbb{C}$ Temperature Coefficient: $\pm 200 \,^{\circ}\mathbb{PPM}/^{\circ}\mathbb{C}$ Max

3.0 MARKING

Unit Marking: None

4.0 QUALITY ASSURANCE

Sample Inspect Per MIL-STD-105, Level II, 1.0% AQL. Visual and Mechanical Inspection for Conformance to Outline Drawing Measure DC Resistance Data Retention - Standard

Smiths microwave Form 423F124 Rev A Cage Codes: 24602 / 2Y194 www.emc-rflabs.com • +1 772-286-9300

RESISTOR CVD DIAMOND CHIP 1.5 WATTS WRAPPED



DATA SHEET PART SERIES: CR0402DX5W2 SHEET 2 OF 2 EN 15-0513

Dwg 1013115 Revision A

5.0 PACKAGING

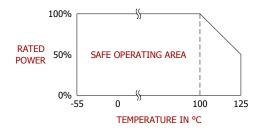
Standard: Waffle Packaging Optional: Tape and Reel

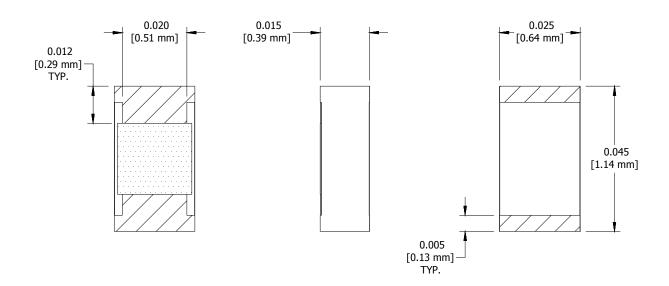
6.0 MECHANICAL

Substrate Material: CVD Diamond
Resistive Element: Thin Film

Terminal Material: Gold over Nickel
Ground Plane Material: Gold over Platinum

Metric Dimensions: Provided for reference only





Unless Otherwise Specified: TOLERANCE: $X.XX = \pm 0.01$ $X.XXX = \pm 0.005$