# RESISTOR CVD DIAMOND CHIP 125 WATTS



DATA SHEET PART SERIES: CR1010D

SHEET 1 OF 2 Dwg 1010785 EN 13-3904 Revision -

#### **FEATURES**

#### **APPLICATIONS**

Small Size - Light Weight

Highest Thermal Performance Possible Excellent Peak Power Capability

Rugged Passivated TaN Film

Moisture Resistant Pure Gold Input Pads

Wire Bondable or Solderable

High Power

Broadcast

**Higher Power Filters** 

High Power Amplifiers


Instrumentation

Isolators

Military

Satellite Communications

Phased Array Radar



#### **GENERAL DESCRIPTION**

CVD Diamond Chip Resistors offer extremely high power ratings and smallest size watt-per-watt of any resistor configuration on the planet. These resistors may be used in applications up to 30 GHz and are ideal for military and space applications because of their high power capability, broad frequency response and small, light-weight size. These resistors are processed using all thin film construction and have pure thin film gold terminals that are both wire bondable and solderable. They are ideal for peak power applications. High reliability tested versions per MIL-PRF-55342 are also available. Select from tape and reel or waffle packaging. These products are S-level approved. They also meet NASA out-gassing requirements for space applications.

# ORDERING INFORMATION

Part Identifier:

CR1010D <u>X</u>, 5

Resistance

## **SPECIFICATIONS**

#### 1.0 ELECTRICAL

Resistance:  $50 \Omega \& 100 \Omega, \pm 5\%$ 

Frequency Range: DC - 12.4 GHz Capacitance: 0.8 pF Typical

Input Power CW: 125 Watts

Peak Power: 1250 Watts (1 µs pulse width/1% duty cycle)

### 2.0 ENVIRONMENTAL

Operating Temperature:  $-55 \,^{\circ}\text{C}$  To  $+150 \,^{\circ}\text{C}$ Storage Temperature:  $-55 \,^{\circ}\text{C}$  To  $+150 \,^{\circ}\text{C}$ Temperature Coefficient:  $\pm 200 \,^{\circ}\text{PPM/}^{\circ}\text{C}$  Max

3.0 MARKING

Unit Marking: None

#### 4.0 QUALITY ASSURANCE

Sample Inspect Per MIL-STD-105, Level II, 1.0% AQL.
Visual and Mechanical Inspection for Conformance to Outline Drawing
Measure DC Resistance

Data Retention - Standard

Cage Codes: 24602 / 2Y194 www.emc-rflabs.com • +1 772-286-9300

Specifications are Subject to Change Without Notice AS 9100, ISO 9001 and 14001 Certified

# **RESISTOR CVD DIAMOND CHIP 125 WATTS**



**DATA SHEET PART SERIES: CR1010D** 

EN 13-3904

#### **5.0 PACKAGING**

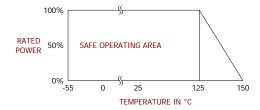
Standard: Waffle Packaging Optional: Tape and Reel

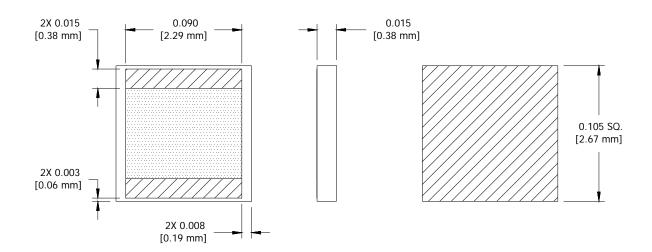
#### **6.0 MECHANICAL**

Substrate Material: **CVD** Diamond Resistive Element: Thin Film

Terminal: Gold over Nickel Ground Plane Material: Gold over Platinum

Metric Dimensions: Provided for reference only





Unless Otherwise Specified: TOLERANCE:  $X.01 = \pm 0.01$   $X.XXX = \pm 0.005$